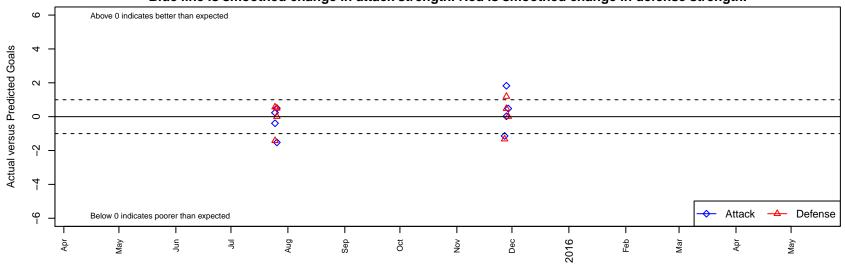
West Coast FC ECNL G99

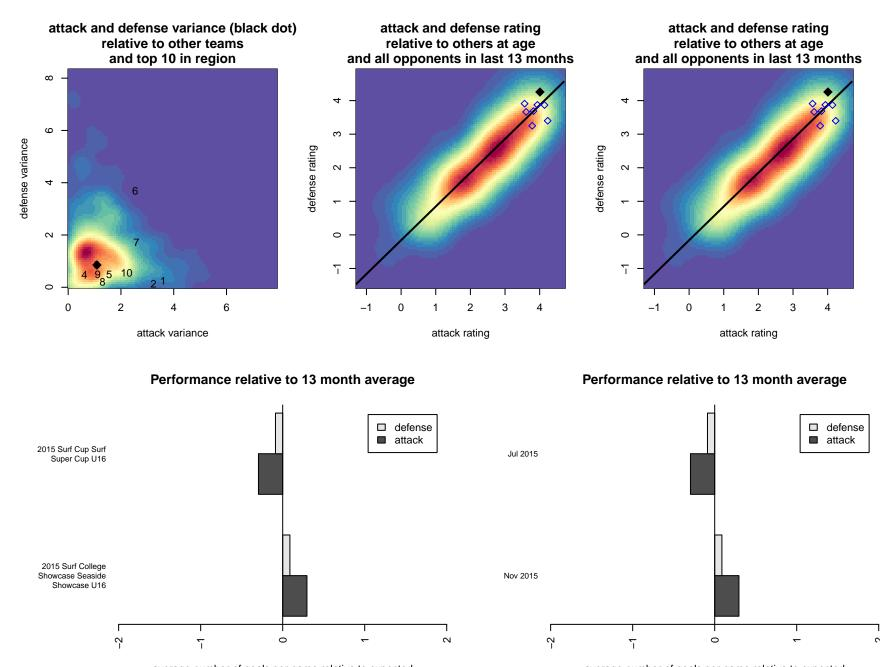
, CAS G99 total strength=1992 attack=54.98 defense=70.55 alt names used: WEST COAST FC ECNL (CAS) WEST COAST FC ECNL (CAS) Venues played: 2015 Surf Cup Surf Super Cup U16 2015 Surf College Showcase Seaside Showcas

West Coast FC ECNL G99

Dots are actual minus expected GF (blue circles) and GA (red triangles).

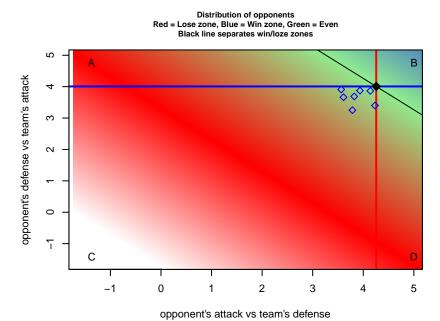
Blue line is smoothed change in attack strength. Red is smoothed change in defense strength.





average number of goals per game relative to expected

average number of goals per game relative to expected



olot. A=Neither has attack advantage, B=Opponent has both attack and defense advantage, C=Opponent has both attack and defense disadvantage, D=Both have

| date | home | | away | | venue | pred.home | pred.away |
|------------|--------------------------------|---|--------------------------|---|--|-----------|-----------|
| 2015–11–29 | West Coast FC ECNL G99 | 2 | Davis Legacy 00 Red G99 | 1 | 2015 Surf College Showcase Seaside Showc | 1.52 | 1.01 |
| 2015–11–28 | West Coast FC ECNL G99 | 3 | MVLA ECNL G99 | 0 | 2015 Surf College Showcase Seaside Showc | 1.18 | 0.48 |
| 2015–11–28 | La Roca Premier 00 PO G99 | 0 | West Coast FC ECNL G99 | 1 | 2015 Surf College Showcase Seaside Showc | 1.19 | 0.98 |
| 2015–11–27 | Santa Clara Sporting Green G99 | 2 | West Coast FC ECNL G99 | 0 | 2015 Surf College Showcase Seaside Showc | 0.68 | 1.14 |
| 2015-07-26 | West Coast FC ECNL G99 | 2 | ISC Gunners A G99 | 0 | 2015 Surf Cup Surf Super Cup U16 | 1.50 | 0.49 |
| 2015-07-26 | Davis Legacy 00 Red G99 | 1 | West Coast FC ECNL G99 | 0 | 2015 Surf Cup Surf Super Cup U16 | 1.01 | 1.52 |
| 2015-07-25 | West Coast FC ECNL G99 | 2 | Palo Alto SC 00 Blue G99 | 2 | 2015 Surf Cup Surf Super Cup U16 | 1.77 | 0.58 |
| 2015-07-25 | West Coast FC ECNL G99 | 1 | CV Crossfire Red G99 | 0 | 2015 Surf Cup Surf Super Cup U16 | 1.39 | 0.57 |